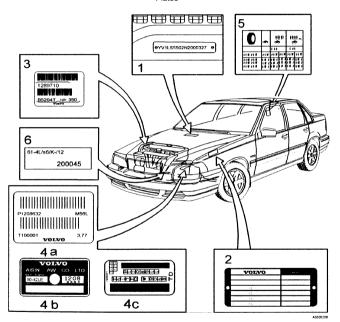
## S/V70

## Section 0 General

Plates



#### Type and model year designation and chassis number

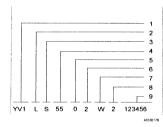
- 1 VIN marking: Type and model year designation and chassis number. Stamped on upper side of firewall in engine compartment. England, USA, Canada and Arabia: Stamped VIN plate located to left on upper side of the dashboard
- 2 Product plate: Located in the engine compartment on the left wheel arch next to the battery
- 3 Engine type designation, serial and part numbers: Decal on the timing cover.

Also stamped on the cylinder block, above the water pump housing, between the timing cover and the manifold.

Diesel engines: Stamped in the cylinder block slightly in front of the diesel pump

- 4 Gearbox type designation, part and serial number:
  - 4a) Manual gearbox: Decal on the front of the gearbox.
- 4b + 4c) Automatic gearbox: Plate on the upper side or rear of the gearbox
- **5 Air pressure:** Decal on the inside of the fuel tank filler cover
- 6 Chassis no. plate: Below the left headlamp.

#### Type and model year designation and chassis number



- 1 Manufacturer's code
- 2 Vehicle type
- 3 Variant
- 4 Engine type
  - 5 Emissions
- 6 Gearbox type Control number (USA/CAN)
- 7 Model vear code
- 8 Factory code
- 9 Chassis number.

Position	Subject	Code	Notes
1 (3 character)	Manufacturer's code	YV1	Volvo Car Corporation
2 (1 character)	Vehicle type	L	S70, V70, XC70
3 (1 character)	Variant	S	4 door saloon
		w	5 door estate, standard
		z	5 door estate: XC

S/V70 Type and model year designation and chassis number

4 (2 character)	Engine type	41	B 5202 S
		43	B 5204 T3
		48	B 5204 T4
		50	B 5234 T4
		51	B 5252 S
		52	В 5234 Т6
		53	B 5234 T3
		54	B 5234 S
		55	B 5254 S
		56	B 5254 T
		56	В 5244 Т
		57	B 5234 T7
		59	B 5234 T2
		61	B 5244 S
		65	B5244 S2
		72	D 5252 T
5 (1 character)	Emissions	0	A1, C1, C2, H1
	(see Tables)	2	G5
		3	C4
		4	G1
		6	G6
		7	G8
		8	C7
6 (1 character)	Gearbox type	2	M56, M59
		3	M58
		6	AW50-42, AW55-50
		8	AW50-42AWD
7 (1 character)	Model year code	٧	1997
		W	1998
1		×	1999
		Υ	2000
		1	2001

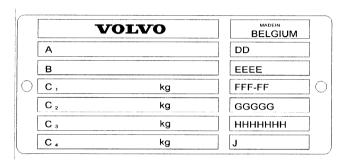
Type and model year designation and chassis number

8 (1 character)	Factory code	1	21 Volvo Torslanda (VTM)
		2	22 Volvo Europe Car (VEC)
		3	23 Volvo Canada (VCL)
		4	24 Thailand
		5	25 Malaysia
		7	27 Indonesia
		8	28 Philippines
		н	37 Knocked Down &
			Special Vehicles Operations (KSO)
		J	Uddevalla (Autonova)
9 (6 character)	Chassis number		6 digit serial number

Type and model year designation and chassis number

Engine	Gearbox	Final drive
B 5202 S	AW50-42	3.10:1
	M56	4.45:1
B 5204 T3	AW50-42	2.56:1
	M56	4.25:1
B 5204 T4	AW50-42	2.76:1
	M56	4.25:1
B 5234 T4	M59	4.00:1
	M56	4.00:1
B 5252 S	M56	4.00:1
B 5244 S	M56H	4.00:1
B 5244 S2	M56L	3.77:1
B 5234 T6	AW50-42AWD	2.56:1
B 5234 T3	AW50-42	2.56:1
	M56	4.00:1
B 5234 S	AW50-42	2.76:1
B 5254 S	AW50-42	2.76:1
	M56	4.00:1
B 5254 T	AW50-42	2.56:1
	M56	4.00:1
B 5234 T7	AW50-42	2.56:1
B 5234 T2	AW50-42	2.56:1
B 5244 S	AW55-50	2.44:1
B 5244 S2	AW55-50	2.44:1
D 5252 T	AW50-42	2.56:1
	M56	3.57:1
B5244 T	M56H	4.00:1
	M58L	4.25:1
	AW50-42	2.56:1

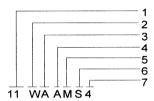
#### Product plate



- A. Type approval number or Whole Vehicle Type Approval Number (WVTA). Chassis no. simplification (USA/CAN). Construction date (Australia)
- **B. Identification number** (Type designation)
- C<sub>1</sub>. Maximum total weight
- C2. Maximum train weight (car+ trailer)
- C<sub>3</sub>. Maximum front axle pressure
- C4. Maximum rear axle pressure

- D. Market code (See Tables)
- E. Interior code
- F. Paint finish, code / supplier / paint type (see Tables)
- G. Service bulletin (Options)
- H. Chassis code
- J. Additional information for the WVTA.

#### Chassis code



# Chassis codes are interpreted as follows:

- 1 Spring, front: 35 46 640 Shock absorber, front: 91 40 070
- 2 Anti-roll bar, front: 35 46 859 3 Shock absorber, rear: 68 00 327
- 4 Spring, rear: 35 46 893
- 5 Anti-roll bar, rear; 36 46 386
- 6 Combined auxiliary spring front / rear: 91 40 066 / 35 46 038
- 7 Steering gear: TRW.

A0300064

Chassis code	Combined sprin	g / shock absorber
Pos 1	Spring, front	Shock absorber, front
Applies to cars manufactured from and including: 1996 Week 50:		
11	35 46 640	91 40 070
15	35 46 640	91 40 072
1L	35 46 640	91 40 072
1X	35 46 640	91 40 072
1T	35 46 640	68 16 319
21	35 46 641	91 40 070
25	35 46 641	91 40 072
2C	35 46 641	91 40 072
2L	35 46 641	91 40 072
2T	35 46 641	68 16 319
2V	35 46 641	91 40 072
2X	35 46 641	91 40 072
31	35 46 642	91 40 070
35	35 46 642	91 40 072
3L	35 46 642	91 40 072
45	35 46 643	91 40 072
55	35 46 644	91 40 072
6X	91 40 130	91 40 072
7L	35 46 833	91 40 072

Chassis code	Combined spring / shock absorber			
Pos 1	Spring, front	Shock absorber, front		
7X	35 46 833	91 40 072		
8X	91 40 131	91 40 072		
AA	35 46 640	91 40 070		
CA	35 46 640	91 40 070		
cc	35 46 640	91 40 072		
EE	35 46 641	91 40 070		
FF	35 46 641	91 40 072		
F2	91 69 027	91 40 072		
GG	35 46 642	91 40 070		
нн	35 46 642	91 40 072		
JJ	35 46 643	91 40 072		
KK	35 46 833	91 40 070		
S1	35 46 642	91 40 072		
S2	35 46 640	91 40 072		
S3	35 46 641	91 40 072		
S4	35 46 643	91 40 072		
12	35 46 640	91 73 314		
22	35 66 641	91 73 314		
32	35 66 642	91 73 314		
42	35 66 643	91 73 314		
52	35 46 644	91 73 314		
72	35 46 833	91 73 314		
1F	35 46 641	91 73 314		
2F	35 46 642	91 73 314		
3F	35 46 643	91 73 314		
14	35 46 640	91 91 419		
24	35 66 641	91 91 419		
34	35 66 642	91 91 419		
44	35 66 643	91 91 419		
54	35 46 644	91 91 419		
4F	35 46 641	91 91 419		
5F	35 46 642	91 91 419		
6F	35 46 642	91 73 615		
16	35 46 640	91 73 850		
26	35 46 641	91 73 850		

Chassis code	Combined spring	/ shock absorber
Pos 1	Spring, front	Shock absorber, front
36	35 46 642	91 73 850
76	35 46 833	91 73 850
AW	91 69 021	91 73 314
2W	91 69 902	91 73 314
5W	35 46 644	91 73 314
ow	35 46 644	91 73 314
20	35 46 644	91 73 314
6W	35 46 644	91 73 850
60	35 46 644	91 73 850
9W	91 69 021	91 73 314
B1	35 46 640	91 73 850
B2	35 46 641	91 73 314
B3	35 46 641	91 73 850
B4	35 46 642	91 73 314
B5	35 46 643	91 73 314
B6	91 69 021	91 73 314
9W	91 69 021	91 91 569
R1	35 46 641	91 73 850
R2	35 66 642	91 73 850
1C	35 46 640	91 73 850
6C	35 46 640	91 73 850
18	35 46 640	86 12 887
26	35 46 641	91 73 850
C2	35 46 641	91 73 850
28	35 46 641	86 12 887
3C	35 46 642	91 73 850
9C	35 46 642	91 73 850
2R	35 46 642	86 12 887
46	35 46 643	91 73 850
4C	35 46 643	91 73 850
IR	35 46 643	91 73 850
48	35 46 643	86 12 887
4R	35 46 643	86 12 887
3R	35 46 644	91 73 850
58	35 46 644	86 12 887

Chassis code	Combined spring	/ shock absorber
Pos 1	Spring, front	Shock absorber, front
7C	35 46 833	91 73 850
7D	35 46 833	91 73 850
39	35 46 642	86 00 901
49	35 46 643	86 00 901
59	35 46 644	86 00 901
78	35 46 833	86 12 887
Applies to cars manufactured from and including: 1998 Week 27:		
W1	35 46 644	91 73 314
W2	91 69 021	91 73 314
W3	91 69 021	91 91 569
Applies to cars manufactured from and including: 1998 Week 32:		
K1	35 46 640	91 73 314
К6	35 46 640	91 73 850
A1	35 46 644	91 73 314
2K	35 46 641	91 73 850
M6	35 46 641	91 73 850
A2	91 69 021	91 73 314
3K	35 46 642	91 73 314
A3	91 69 021	91 91 569
60	35 46 644	91 73 850
K4	35 46 643	91 73 314
K5	35 46 644	91 73 314
K7	35 46 833	91 73 314
M7	35 46 833	91 73 850
M1	35 46 641	91 91 419
M2	35 46 641	91 73 314
K9	35 46 642	91 91 419
М3	35 46 642	91 73 314
M4	35 46 643	91 91 419
M8	35 46 643	91 73 314

Chassis code	Combined spring	/ shock absorber
Pos 1	Spring, front	Shock absorber, front
B7	35 46 640	91 73 850
B8	35 46 641	91 73 314
B9	35 46 641	91 73 850
Т3	38 46 642	91 73 314
W3	35 46 640	86 12 887
W4	35 46 641	91 73 850
W5	35 46 641	91 73 850
W6	35 46 641	86 12 887
W7	35 46 642	91 73 850
W8	35 46 642	91 73 850
W9	35 46 642	86 12 887
R2	35 46 642	86 00 090
R4	35 46 643	91 73 850
R5	35 46 643	91 73 850
R6	35 46 643	91 73 850
R7	35 46 643	86 12 887
R8	35 46 643	86 12 887
R9	35 46 643	86 00 901
T4	35 46 644	91 73 850
T5	35 46 644	86 12 887
Т6	35 46 644	86 00 901
T7	35 46 833	91 73 850
Т8	35 46 833	91 73 850
Т9	35 46 833	86 12 887
F4	86 18 256	86 00 901
F5	86 18 256	89 00 901
F6	35 46 644	86 12 887

Chassis code Pos 2	Anti-roll bar, front	Marker ink	Chassis code Pos 3	Shock absorber, rear	Marker ink
W	35 46 859	Blue	Α	68 00 327	Black
X	35 46 860	Red	С	13 87 929	Red
Y	35 46 861	Yellow	E	91 40 238	Blue
Z	91 51 441	Yellow / White	F	91 40 391	Black

Chassis code Pos 2	Anti-roll bar, front	Marker ink	Chassis code Pos 3	Shock absorber, rear	Marker ink
A	91 73 471	Yellow /	G	91 40 263	Green
	91 75 471	Blue		91 40 203	Green
1	91 73 982	Red	н	91 40 264	Blue
2	91 73 983	Yellow	J	68 16 248	Yellow
			L	68 16 327	Yellow
			М	91 57 306	(AWD)
1			М	91 73 317	Purple
			After Week 32, 1998:		
			N	91 73 318	Green
			1	91 73 820	Red
			2	91 73 851	Yellow
			Р	91 73 320	Orange
			R	91 73 368	Black
			Т	91 69 573	Green
			3	91 73 852	Yellow
			s	86 00 274	Black
			4	91 57 306	Blue (AWD)
			5	92 00 185	Red (AWD)
			6	92 00 014	Yellow (AWD)
			7	92 00 616	Green (AWD)

Chassis code Pos 4	Spring, rear	Marker ink	Chassis code Pos 5	Anti-roll bar, rear	Marker ink
Α	35 46 893	Red	М	35 46 386	Green
С	91 40 099	White	N	35 46 389	Blue
E	35 46 335	Green	P	35 46 388	Yellow
F	91 40 100	Yellow	U	-	
G	35 46 285	Blue	V	91 40 203	Orange
J	91 40 132	Blue / White	w	91 57 312	Yellow (AWD)
К	91 40 133	Blue /Yellow	2	92 00 186	Red (AWD)

Chassis code	Spring, rear	Marker ink	Chassis code	Anti-roll bar, rear	Marker ink
Pos 4			Pos 5		
В	86 16 511	White / Green			
D	86 00 277	Blue / Red			
н	86 00 278	Blue / Green			
М	91 73 775	Blue (AWD)			
Т	92 00 184	Red (AWD)			
s	92 00 013	Yellow (AWD)			
z	91 73 774	Green (AWD)			
Y	94 61 833	Yellow / Green (AWD)			
м	91 73 775	(AWD)			

Chassis code	Combined auxiliary spring front / rear		
Pos 6	Auxiliary spring, front	Auxiliary spring, rear	
S	91 40 066	35 46 038	
L	91 40 128	35 46 705	
н	91 40 066	35 46 705	
Α	91 69 026	91 57 311	
В	91 69 026	92 00 015	
W	91 69 026	94 61 778	

Chassis code Pos 7	Steering gear	
4	TRW	
5	SMI	





A0300001

#### Dimensions

Dalaus	at managements as illustrated.	070	1 1/70
Releva	nt measurements as illustrated:	S70	V70
Α	Wheelbase mm	2664	2664
В	Length mm	4722	4729
С	Width mm	1761	1761
D	Track width:		
	Front mm	1521	1521
	Rear mm	1468	1468
E	Height, (dependent on tyre type)mm	1403	1428

Weight

	S70	V70
Approx. weight for empty car with full fuel tank kg	1348-1472	1410-1518
Maximum roof loadkg	100	100
Maximum trailer weight:		
Unbraked kg	500	500
Braked kg	1600	1600

### Fuel tank volume

		Fuel tank / remaining capacity
S70/V70 (FWD)	litre	70 / 2
AWD	litre	66 / 1